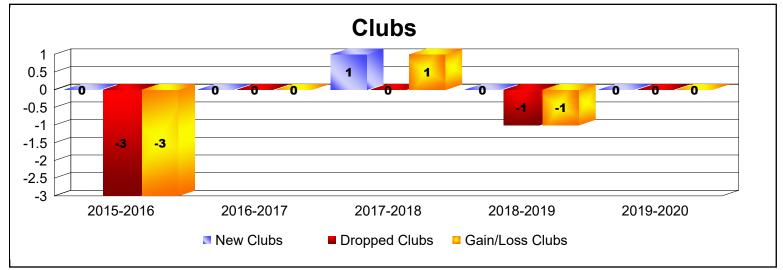
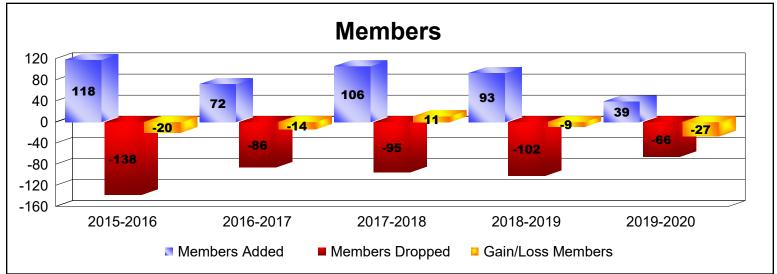
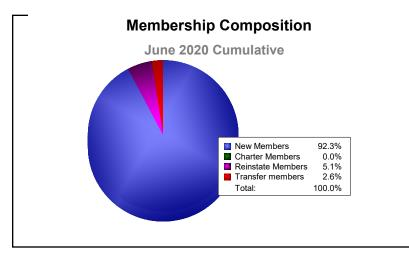
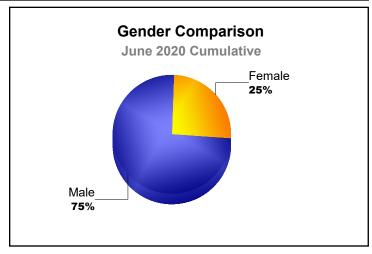
District 8 N As of June 2020 Cumulative

Year	New Clubs	Dropped Clubs	Gain/ Loss Clubs	New Members	Charter Members	Reinstate Members	Transfer Members	Total Member Added	Total Members Dropped	Gain/ Loss Members
2015-2016	0	-3	-3	103	10	3	2	118	-138	-20
2016-2017	0	0	0	63	1	3	5	72	-86	-14
2017-2018	1	0	1	79	25	1	1	106	-95	11
2018-2019	0	-1	-1	88	1	3	1	93	-102	-9
2019-2020	0	0	0	36	0	2	1	39	-66	-27
Average	0	-1	-1	74	7	2	2	86	-97	-12









MBR0065 Page 1 of 1 7/7/2020 3:49:03AM